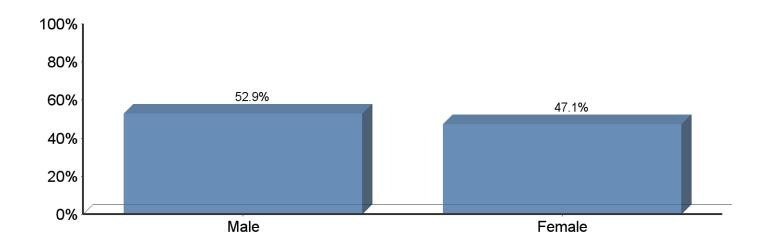
University of Houston-Clear Lake Office of Institutional Effectiveness

Career Services Survey Fall 2018 - Total UHCL with Written Comments

Report Published: February 2019

GENERAL INFORMATION

Gender:

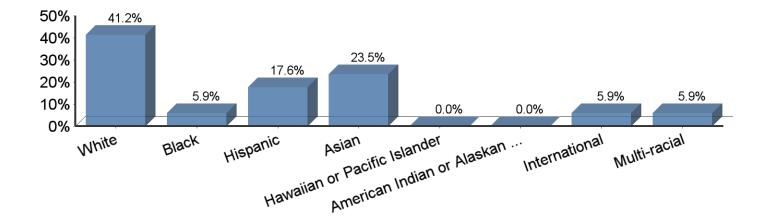


Answer	Response	%
Male	9	52.9%
Female	8	47.1%
Total	17	100.0%

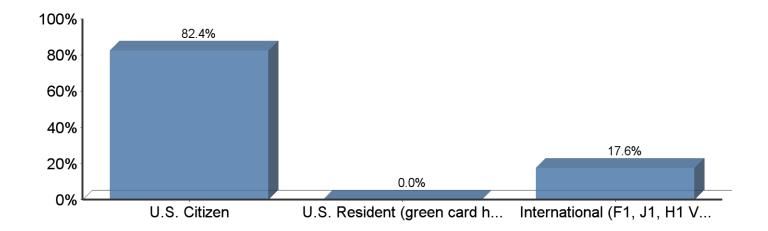
Note 1: There were a total of 389 UHCL alumni who were invited to take the Career Services Survey for Fall 2018 17 UHCL alumni completed the survey resulting in a 4.4% response rate.

Note 2: All NON-answered questions are EXCLUDED. Please note that this will change the TOTAL number of responses for each question since data vary according to whether students chose to respond or not respond to questions. Effective summer 2017, all completed and partial responses are included in the Career Services Survey report.

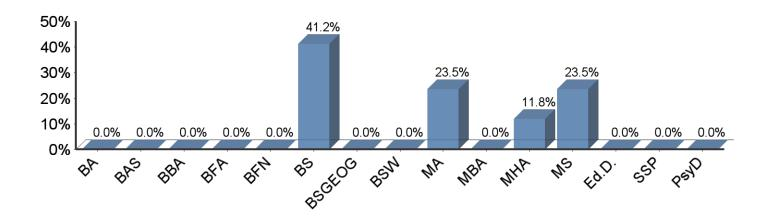
Ethnicity:



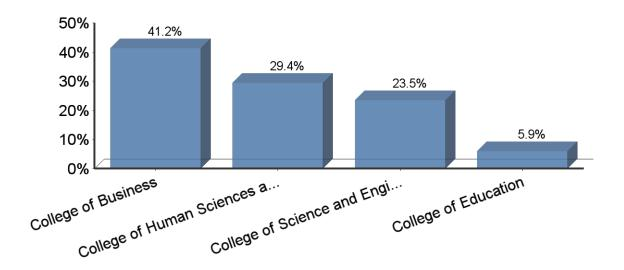
Answer	Response	%
White	7	41.2%
Black	1	5.9%
Hispanic	3	17.6%
Asian	4	23.5%
Hawaiian or Pacific Islander	0	0.0%
American Indian or Alaskan Native	0	0.0%
International	1	5.9%
Multi-racial	1	5.9%
Total	17	100.0%



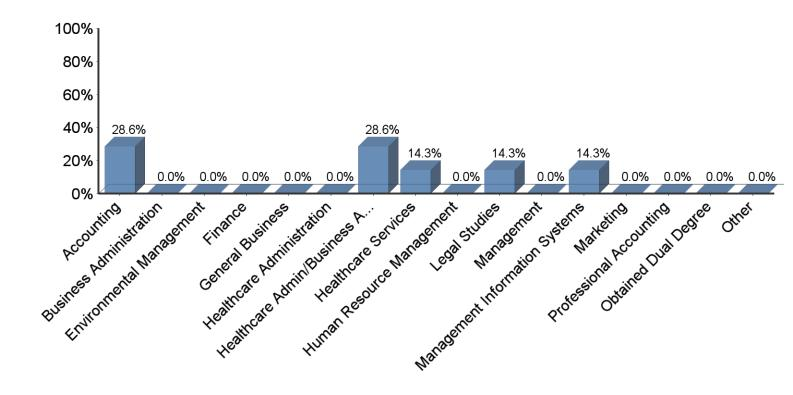
Answer	Response	%
U.S. Citizen	14	82.4%
U.S. Resident (green card holder)	0	0.0%
International (F1, J1, H1 Visa i.e. not US Citizen or Resident)	3	17.6%
Total	17	100.0%



Answer	Response	%
BA	0	0.0%
BAS	0	0.0%
BBA	0	0.0%
BFA	0	0.0%
BFN	0	0.0%
BS	7	41.2%
BSGEOG	0	0.0%
BSW	0	0.0%
MA	4	23.5%
MBA	0	0.0%
MHA	2	11.8%
MS	4	23.5%
Ed.D.	0	0.0%
SSP	0	0.0%
PsyD	0	0.0%
Total	17	100.0%

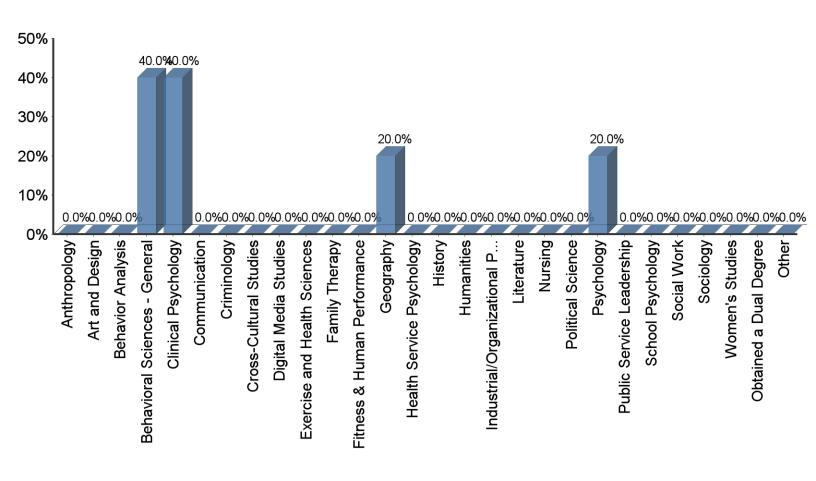


Answer	Response	%
College of Business	7	41.2%
College of Human Sciences and Humanities	5	29.4%
College of Science and Engineering	4	23.5%
College of Education	1	5.9%
Total	17	100.0%

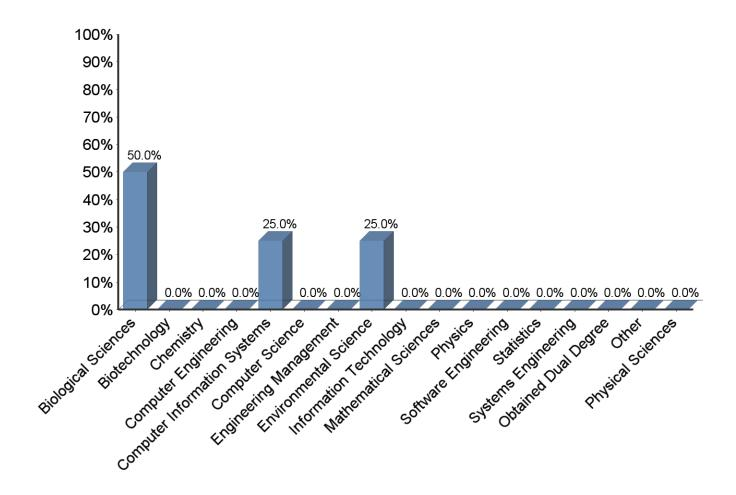


What was your primary degree program in the College of Business? (continued)

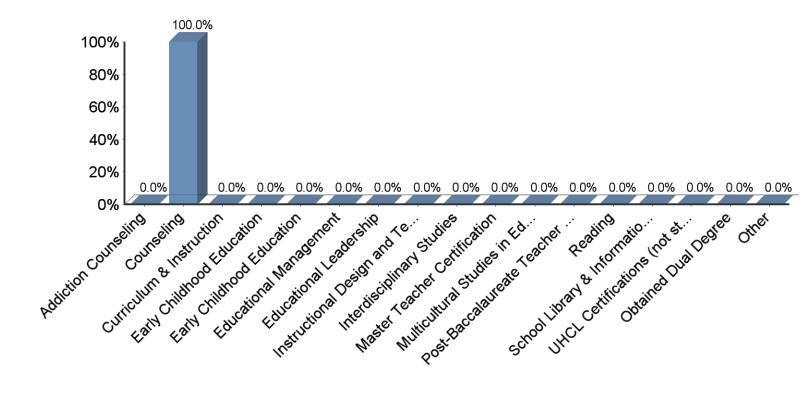
Answer	Response	%
Accounting	2	28.6%
Business Administration	0	0.0%
Environmental Management	0	0.0%
Finance	0	0.0%
General Business	0	0.0%
Healthcare Administration	0	0.0%
Healthcare Admin/Business Administration	2	28.6%
Healthcare Services	1	14.3%
Human Resource Management	0	0.0%
Legal Studies	1	14.3%
Management	0	0.0%
Management Information Systems	1	14.3%
Marketing	0	0.0%
Professional Accounting	0	0.0%
Obtained Dual Degree	0	0.0%
Other	0	0.0%
Total	7	100.0%



Answer	Response	%
Anthropology	0	0.0%
Art and Design	0	0.0%
Behavior Analysis	0	0.0%
Behavioral Sciences - General	2	40.0%
Clinical Psychology	2	40.0%
Communication	0	0.0%
Criminology	0	0.0%
Cross-Cultural Studies	0	0.0%
Digital Media Studies	0	0.0%
Exercise and Health Sciences	0	0.0%
Family Therapy	0	0.0%
Fitness & Human Performance	0	0.0%
Geography	1	20.0%
Health Service Psychology	0	0.0%
History	0	0.0%
Humanities	0	0.0%
Industrial/Organizational Psychology	0	0.0%
Literature	0	0.0%
Nursing	0	0.0%
Political Science	0	0.0%
Psychology	1	20.0%
Public Service Leadership	0	0.0%
School Psychology	0	0.0%
Social Work	0	0.0%
Sociology	0	0.0%
Women's Studies	0	0.0%
Obtained a Dual Degree	0	0.0%
Other	0	0.0%
Total	6	100.0%



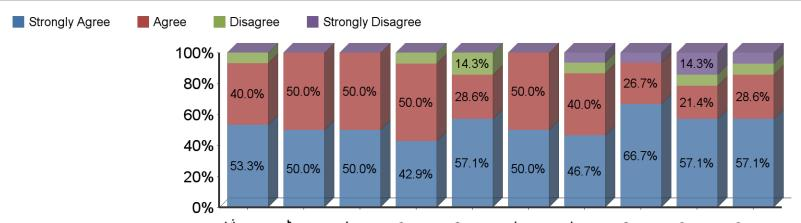
Answer	Response	%
Biological Sciences	2	50.0%
Biotechnology	0	0.0%
Chemistry	0	0.0%
Computer Engineering	0	0.0%
Computer Information Systems	1	25.0%
Computer Science	0	0.0%
Engineering Management	0	0.0%
Environmental Science	1	25.0%
Information Technology	0	0.0%
Mathematical Sciences	0	0.0%
Physics	0	0.0%
Software Engineering	0	0.0%
Statistics	0	0.0%
Systems Engineering	0	0.0%
Obtained Dual Degree	0	0.0%
Other	0	0.0%
Physical Sciences	0	0.0%
Total	4	100.0%



What was your primary degree program in the College of Education? (continued)

Answer	Response	%
Addiction Counseling	0	0.0%
Counseling	1	100.0%
Curriculum & Instruction	0	0.0%
Early Childhood Education	0	0.0%
Early Childhood Education	0	0.0%
Educational Management	0	0.0%
Educational Leadership	0	0.0%
Instructional Design and Technology	0	0.0%
Interdisciplinary Studies	0	0.0%
Master Teacher Certification	0	0.0%
Multicultural Studies in Education	0	0.0%
Post-Baccalaureate Teacher Certification	0	0.0%
Reading	0	0.0%
School Library & Information Science	0	0.0%
UHCL Certifications (not state certifications)	0	0.0%
Obtained Dual Degree	0	0.0%
Other	0	0.0%
Total	1	100.0%

PREPARATION FOR PROFESSIONAL LIFE:



My program provided the ski...

My program prepared me to t...

My program prepared me to w...

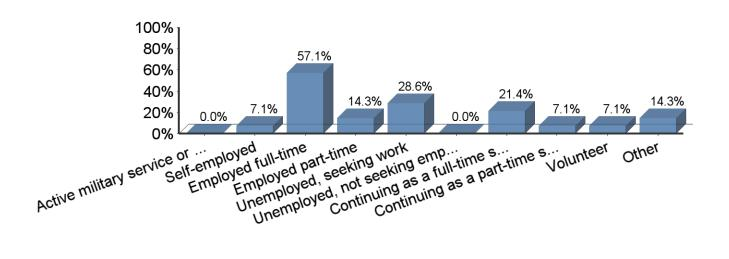
My program prepared me to w....

Question	Strongly Agree	Agree	Disagree	Strongly Disagree	Response	Average Value
My program provided the skills and knowledge needed for employment in my field.	8	6	1	-	15	3.47
My program prepared me to think critically.	7	7	-	-	14	3.50
My program prepared me to write effectively.	7	7	-	-	14	3.50
My program prepared me to speak effectively.	6	7	1	-	14	3.36
My program prepared me to apply and manage information technology effectively.	8	4	2	-	14	3.43
My program prepared me to work effectively in a team environment.	7	7	-	-	14	3.50
My program helped me to develop an awareness of local and global diversity.	7	6	1	1	15	3.27
My program prepared me to address the ethical commitments of professional life.	10	4	-	1	15	3.53
My program has made me more reflective about my personal morality.	8	3	1	2	14	3.21
My program has helped me become more conscientious about my role as a responsible citizen.	8	4	1	1	14	3.36

Statistic	Min Value	Max Value	Mean	Variance	Standard Deviation	Total Responses	Total Respondents
My program provided the skills and knowledge needed for employment in my field.	2	4	3.47	0.41	0.64	15	15
My program prepared me to think critically.	3	4	3.5	0.27	0.52	14	14
My program prepared me to write effectively.	3	4	3.5	0.27	0.52	14	14
My program prepared me to speak effectively.	2	4	3.36	0.4	0.63	14	14
My program prepared me to apply and manage information technology effectively.	2	4	3.43	0.57	0.76	14	14
My program prepared me to work effectively in a team environment.	3	4	3.5	0.27	0.52	14	14
My program helped me to develop an awareness of local and global diversity.	1	4	3.27	0.78	0.88	15	15
My program prepared me to address the ethical commitments of professional life.	1	4	3.53	0.7	0.83	15	15
My program has made me more reflective about my personal morality.	1	4	3.21	1.26	1.12	14	14
My program has helped me become more conscientious about my role as a responsible citizen.	1	4	3.36	0.86	0.93	14	14

EMPLOYMENT QUESTIONS:

What is your current status? (mark all that apply)



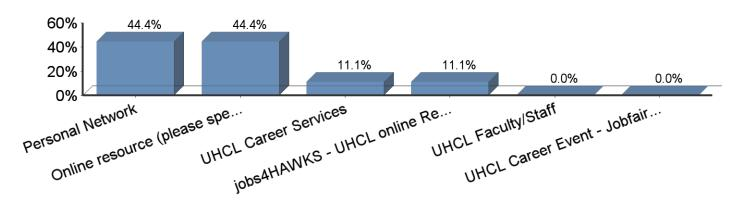
Answer	Response	%
Active military service or dependent	0	0.0%
Self-employed	1	7.1%
Employed full-time	8	57.1%
Employed part-time	2	14.3%
Unemployed, seeking work	4	28.6%
Unemployed, not seeking employment	0	0.0%
Continuing as a full-time student at a 4-yr college	3	21.4%
Continuing as a part-time student at a 4-yr college	1	7.1%
Volunteer	1	7.1%
Other	2	14.3%
Total	22	100.0%

If you are employed, what is your current position?

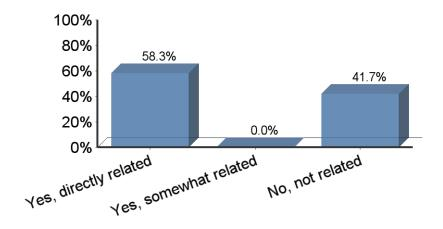
Job Title:	Employer:	City	State
Freelance GIS Technician	self	Spring	Tx
Tax Staff Accountant	Moss Adams LLP	Houston	TX
Intern therapist	Youth and Family Counseling Services	Angleton	Texas
Customer Service Lead	Macy's	Pearland	Texas
Chief Information Officer	BEIEngineers	Houston	Texas
Auditor	Avenu Insights & Analytics	Houston	TX
Logistics Account Manager	Schneider Logistics Inc.	Houston	Texas
Logistics Account Manager - Chevron Lubricants	Schneider Logistics Inc.	Houston	Texas
Associate Counselor	MD Anderson	Houston	Texas
Research Assistant 1	UT Health School of Dentistry	Houston	Texas

Statistic	Value
Respondents	10

How did you find your position? (Please check all that apply)

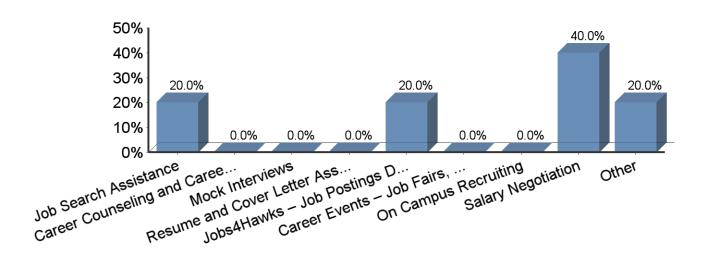


Answer		%
UHCL Career Services	1	11.1%
jobs4HAWKS - UHCL online Resume Database	1	11.1%
Personal Network	4	44.4%
UHCL Faculty/Staff	0	0.0%
UHCL Career Event - Jobfair, Networking Reception or Employer Spotlight	0	0.0%
Online resource (please specify)	4	44.4%
Total	10	100.0%



Answer	Response	%
Yes, directly related	7	58.3%
Yes, somewhat related	0	0.0%
No, not related	5	41.7%
Total	12	100.0%

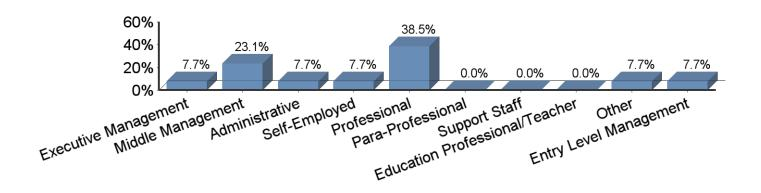
I would like to speak with a Career Counselor regarding (please note that you must provide your information below):



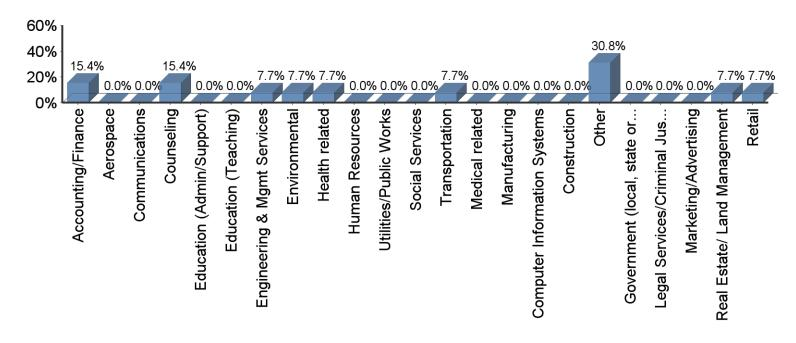
Answer	Response	%
Job Search Assistance	1	20.0%
Career Counseling and Career Assessments	0	0.0%
Mock Interviews	0	0.0%
Resume and Cover Letter Assistance	0	0.0%
Jobs4Hawks – Job Postings Database	1	20.0%
Career Events – Job Fairs, Networking Events, and Workshops	0	0.0%
On Campus Recruiting	0	0.0%
Salary Negotiation	2	40.0%
Other	1	20.0%
Total	5	100.0%

Contact Information: Please note that if you provide the contact information below, your responses to this survey will no longer be anonymous.

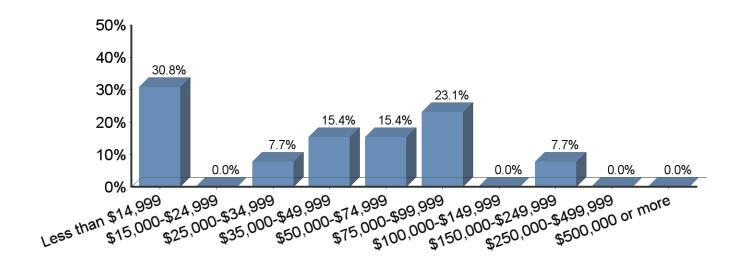
Statistic	Value
Respondents	1



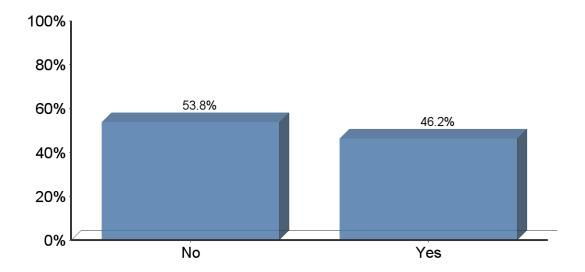
Answer	Response	%
Executive Management	1	7.7%
Middle Management	3	23.1%
Administrative	1	7.7%
Self-Employed	1	7.7%
Professional	5	38.5%
Para-Professional	0	0.0%
Support Staff	0	0.0%
Education Professional/Teacher	0	0.0%
Other	1	7.7%
Entry Level Management	1	7.7%
Total	13	100.0%



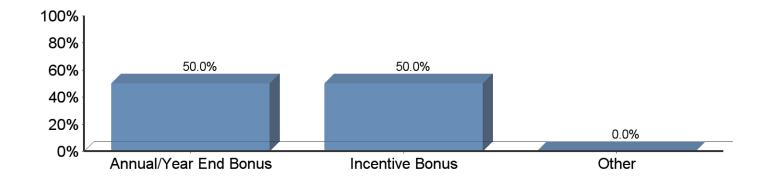
Answer	Response	%
Accounting/Finance	2	15.4%
Aerospace	0	0.0%
Communications	0	0.0%
Counseling	2	15.4%
Education (Admin/Support)	0	0.0%
Education (Teaching)	0	0.0%
Engineering & Mgmt Services	1	7.7%
Environmental	1	7.7%
Health related	1	7.7%
Human Resources	0	0.0%
Utilities/Public Works	0	0.0%
Social Services	0	0.0%
Transportation	1	7.7%
Medical related	0	0.0%
Manufacturing	0	0.0%
Computer Information Systems	0	0.0%
Construction	0	0.0%
Other	4	30.8%
Government (local, state or federal including education)	0	0.0%
Legal Services/Criminal Justice	0	0.0%
Marketing/Advertising	0	0.0%
Real Estate/ Land Management	1	7.7%
Retail	1	7.7%
Total	14	100.0%



Answer	Response	%
Less than \$14,999	4	30.8%
\$15,000-\$24,999	0	0.0%
\$25,000-\$34,999	1	7.7%
\$35,000-\$49,999	2	15.4%
\$50,000-\$74,999	2	15.4%
\$75,000-\$99,999	3	23.1%
\$100,000-\$149,999	0	0.0%
\$150,000-\$249,999	1	7.7%
\$250,000-\$499,999	0	0.0%
\$500,000 or more	0	0.0%
Total	13	100.0%



Answer	Response	%
Yes	6	46.2%
No	7	53.8%
Total	13	100.0%



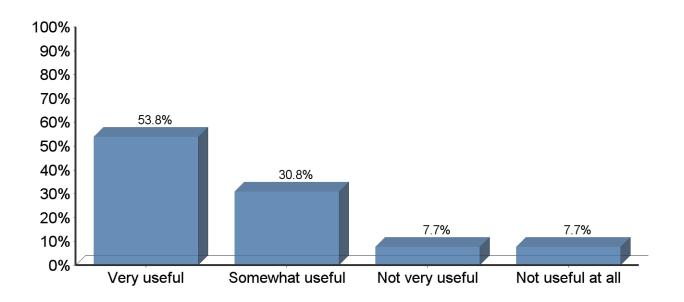
Answer	Response	%
Annual/Year End Bonus	3	50.0%
Incentive Bonus	3	50.0%
Other	0	0.0%
Total	6	100.0%

Text Entry
Unknown
3,400
\$700
200.00

Statistic	Value
Respondents	4

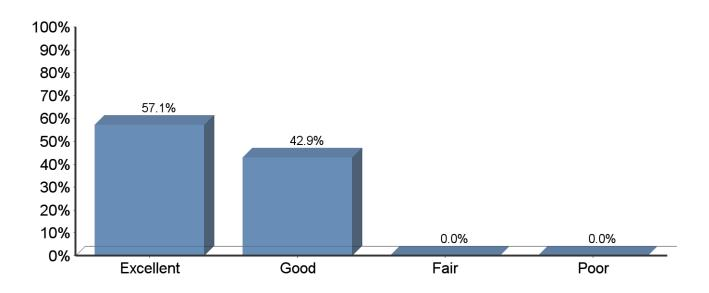
Text Entry	
3,400	
to be determined	
Unknown	

Statistic	Value
Respondents	3



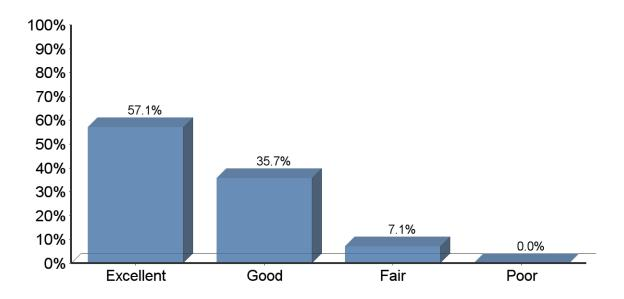
Answer	Response	%
Very useful	7	53.8%
Somewhat useful	4	30.8%
Not very useful	1	7.7%
Not useful at all	1	7.7%
Total	13	100.0%

Min Value	Max Value	Average Value	Variance	Standard Deviation	Total Responses	Total Respondents
1	4	3.31	0.90	0.95	13	13



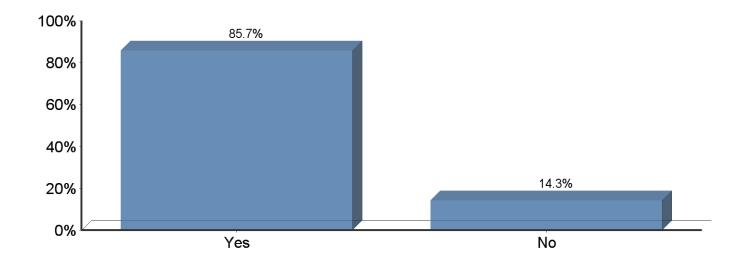
Answer	Response	%
Excellent	8	57.1%
Good	6	42.9%
Fair	0	0.0%
Poor	0	0.0%
Total	14	100.0%

Min Value	Max Value	Average Value	Variance	Standard Deviation	Total Responses	Total Respondents
3	4	3.57	0.26	0.51	14	14

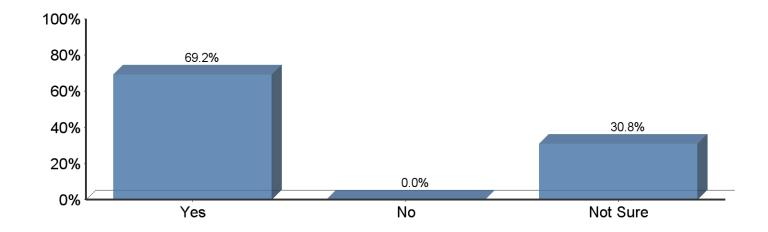


Answer	Response	%
Excellent	8	57.1%
Good	5	35.7%
Fair	1	7.1%
Poor	0	0.0%
Total	14	100.0%

Min Value	Max Value	Average Value	Variance	Standard Deviation	Total Responses	Total Respondents
2	4	3.50	0.42	0.65	14	14



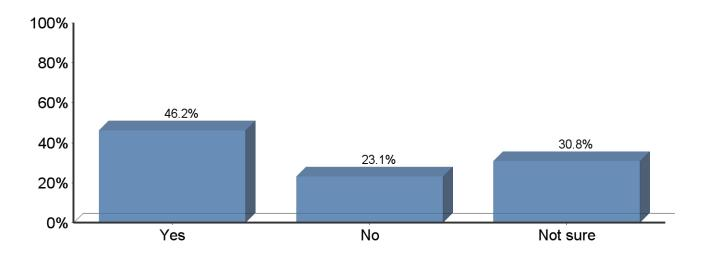
Answer	Response	%
Yes	12	85.7%
No	2	14.3%
Total	14	100.0%



Answer	Response	%
Yes	9	69.2%
No	0	0.0%
Not Sure	4	30.8%
Total	13	100.0%

Please explain:

Statistic	Value
Respondents	4

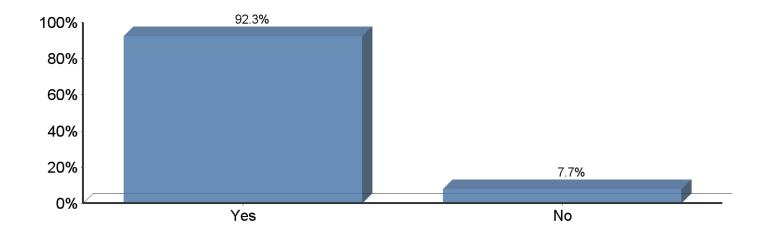


Answer	Response	%
Yes	6	46.2%
No	3	23.1%
Not sure	4	30.8%
Total	13	100.0%

Please explain:

Statistic	Value
Respondents	4

Would you recommend UHCL to friends and family considering college?



Answer	Response	%
Yes	12	92.3%
No	1	7.7%
Total	13	100.0%

Please explain:

Statistic	Value
Respondents	2

Additional Comments for any issues or concerns you may have:

Statistic	Value
Respondents	1