Office of Institutional Effectiveness

Graduating Student Survey Human Sciences and Humanities Results Fall 2020

University of Houston Z Clear Lake

University of Houston Z Clear Lake

Office of Institutional Effectiveness

Graduating Student Survey Fall 2020 Summary

The purpose of the Graduating Student Survey is to determine the level of satisfaction of graduating students of their higher education experience at the University of Houston-Clear Lake (UHCL). Secondly, this survey solicits graduating student's opinions regarding topics relevant to the university, ensuring that UHCL maintains the highest quality of instruction and support for success. The percentage of students who would recommend UHCL to family or friends is included in the UHCL progress card each year and is on the next page. The online Graduating Student Survey is conducted in fall and spring semesters using Qualtrics survey software. UHCL launched its semi-annual survey to graduating students for Fall 2020 on October 26, 2020, and the survey was active through December 31, 2020. All students who applied for graduation during the Fall 2020 semester received an invitation to complete the survey. The data is divided by college, degree level, gender, ethnicity, program, or any of the above combinations. The Median completion time for this survey is 7.1 minutes. A summary of data collected in the Graduating Student Survey Fall 2020 by UHCL and by individual schools are contained below.

The final reports are posted online under Graduating Student Survey:

https://www.uhcl.edu/about/administrative-offices/institutional-effectiveness/institutional-research/ survey-data.aspx

College of Human Sciences and Humanities (HSH)

Demographics Information:

- 85 students identified with the HSH
- Gender: 11 HSH students chose not to answer this question.

Males 18.9% (n=14) Females 81.1% (n=60)

 Ethnicity: 10 HSH students chose not to answer this question.

White	42.7% (n=32)
Black	12.0% (n=9)
Hispanic	33.3% (n=25)
Asian	4.0% (n=3)
American Indian	1.3% (n=1)
International	1.3% (n=1)
Multi-racial	4.0% (n=3)
Hawaiian/Pacific Islander	1.3% (n=1)

 Question: "If you currently have, or will be starting a new job, to what extent is it related to your major or area of study at UHCL?" 33 HSH students chose not to answer this question.

34.6% (n=18) said Directly related 32.7% (n=17) said Somewhat related 32.7% (n=17) said Not related

Overall Satisfaction:

 "Looking back, how would you evaluate the overall education you received from UHCL?" Nine HSH students chose not to answer this question.

> 93.4% of the students (n=71) said they considered the education received at UHCL to be good or better.

 "In your opinion, did UHCL provide an education worthy of your yearly tuition and fees?" 10 HSH students chose not to answer this question..

> 89.3% (n=67) said Yes 10.7% (n=8) said No

 "Would you still choose the same program of study?" Nine HSH students chose not to answer this question.

> 73.7% (n=56) said Yes 5.3% (n=4) said No 21.0% (n=16) said Not Sure

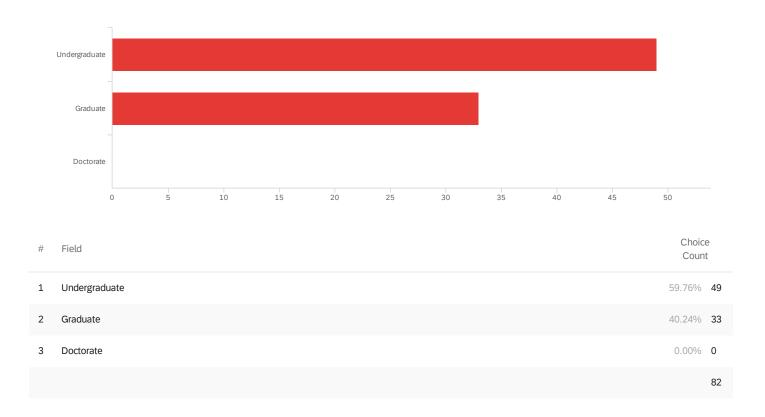
 "Will you recommend UHCL to friends and family considering college?" Nine HSH students chose not to answer this question.

> 97.4% (n=74) said Yes 2.6% (n=2) said No

HSH

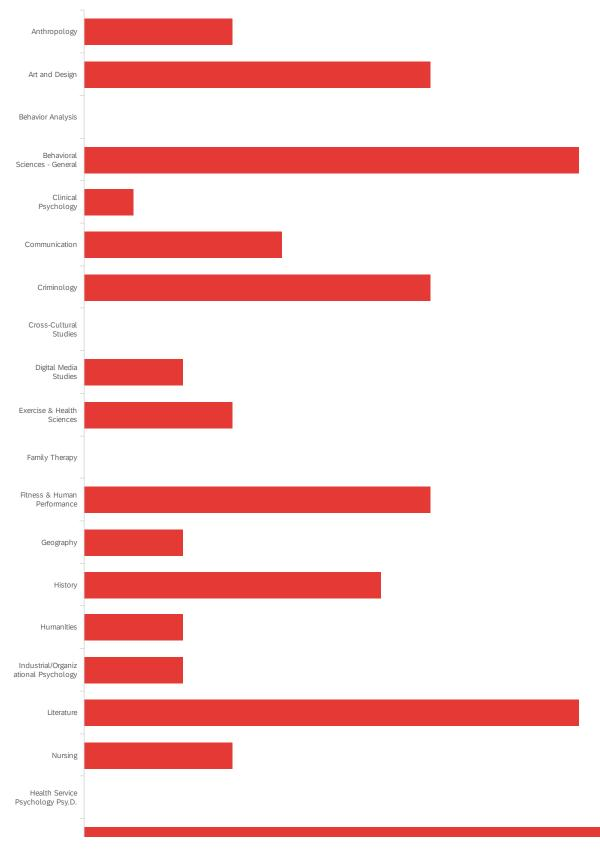
Graduating Student Survey Fall 2020

What will be your degree level?

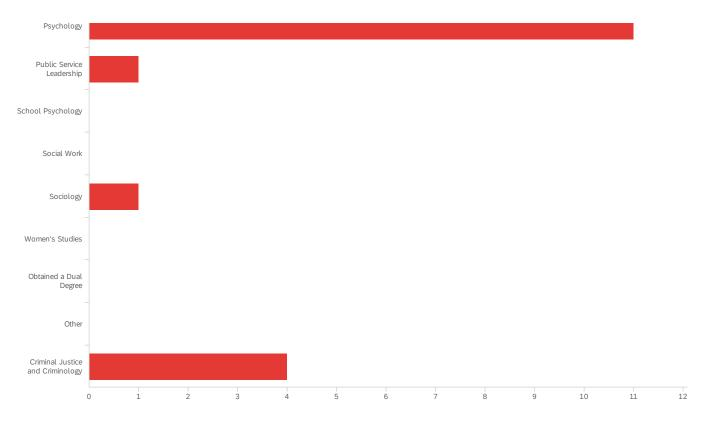


What is your primary degree program in the College of Human Sciences and

Humanities? {Choose one}



January 2021

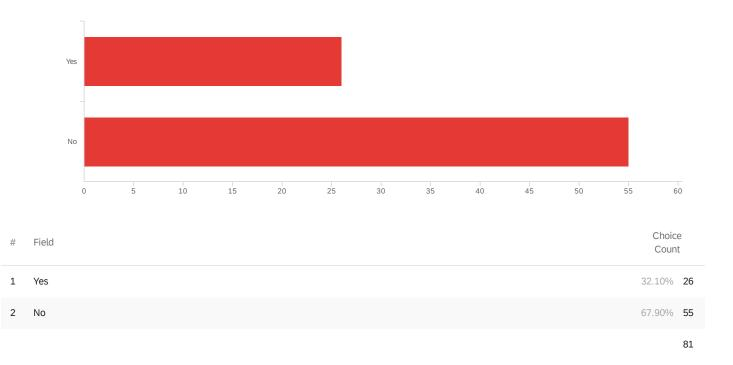


1Arthopology3.4%2Art and Design8.14%3Behavior Analysis0.00%4Behavioral Sciences - General1.63%5Clinical Psychology1.16%6Communication4.65%7Crininology8.14%	#	Field	Choic Cour	
3Behavior Analysis0.00%4Behavioral Sciences - General11.63%5Clinical Psychology1.16%6Communication4.65%	1	Anthropology	3.49%	3
4Behavioral Sciences - General11.63%5Clinical Psychology1.16%6Communication4.65%	2	Art and Design	8.14%	7
5Clinical Psychology1.16%6Communication4.65%	3	Behavior Analysis	0.00%	0
6 Communication 4.65%	4	Behavioral Sciences - General	11.63%	10
	5	Clinical Psychology	1.16%	1
7 Criminology 8.14%	6	Communication	4.65%	4
	7	Criminology	8.14%	7
8 Cross-Cultural Studies 0.00%	8	Cross-Cultural Studies	0.00%	0
9 Digital Media Studies 2.33%	9	Digital Media Studies	2.33%	2
10 Exercise & Health Sciences 3.49%	10	Exercise & Health Sciences	3.49%	3
11 Family Therapy 0.00%	11	Family Therapy	0.00%	0
12 Fitness & Human Performance 8.14%	12	Fitness & Human Performance	8.14%	7
13 Geography 2.33%	13	Geography	2.33%	2
15 History 6.98%	15	History	6.98%	6
16 Humanities 2.33%	16	Humanities	2.33%	2
17Industrial/Organizational Psychology2.33%	17	Industrial/Organizational Psychology	2.33%	2

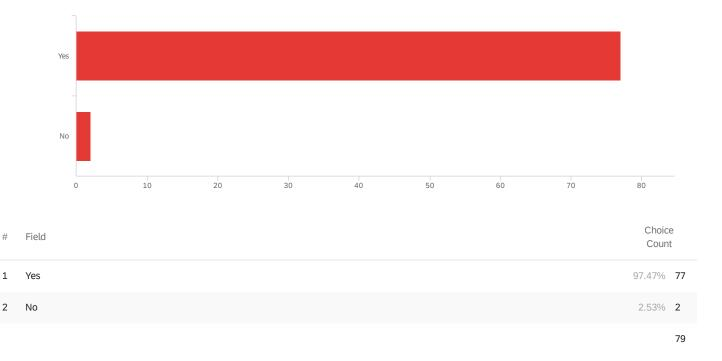
#	Field	Choic Cour	
18	Literature	11.63%	10
19	Nursing	3.49%	3
20	Health Service Psychology Psy.D.	0.00%	0
21	Psychology	12.79%	11
22	Public Service Leadership	1.16%	1
23	School Psychology	0.00%	0
24	Social Work	0.00%	0
25	Sociology	1.16%	1
26	Women's Studies	0.00%	0
27	Obtained a Dual Degree	0.00%	0
28	Other	0.00%	0
29	Criminal Justice and Criminology	4.65%	4
			86

While attending UHCL, did you take any classes away from the main UHCL campus

(e.g., Sugar Land, Pearland, Medical Center, etc.)?

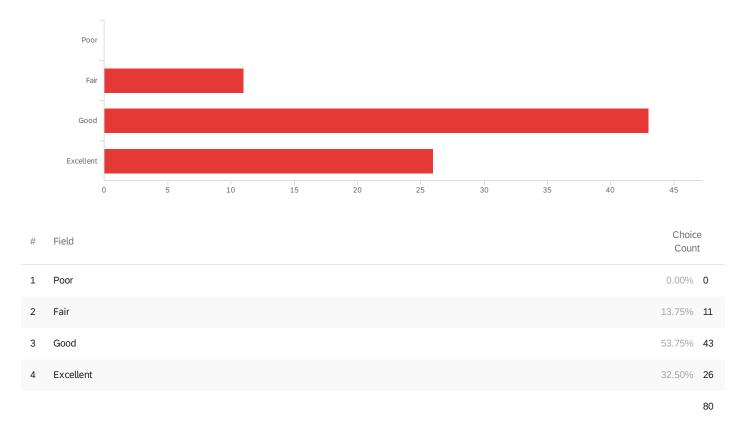


While attending UHCL, did you take any web-based/internet classes?

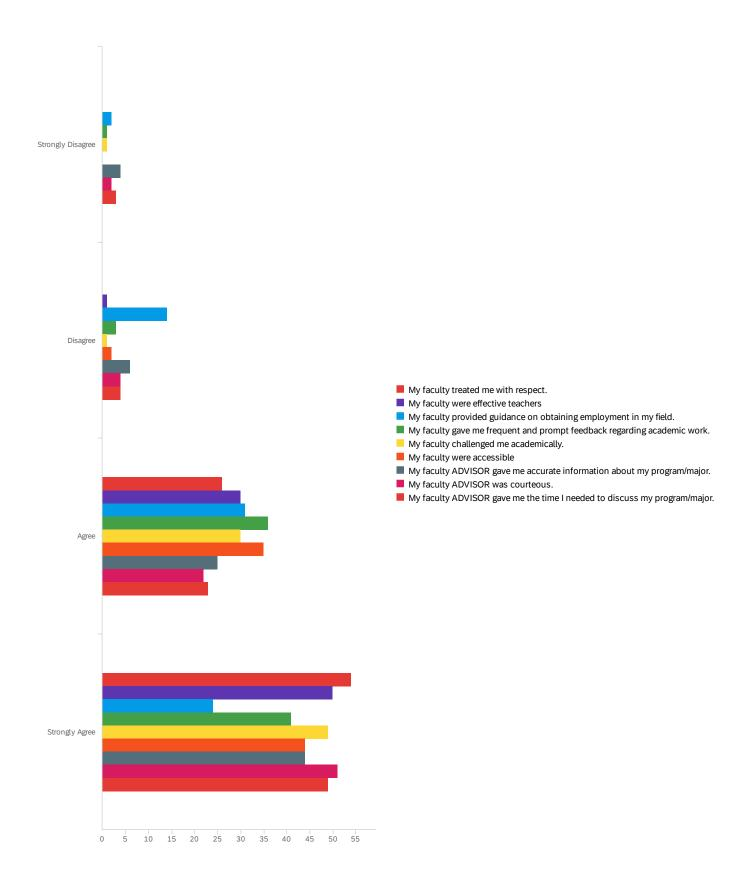


If you did take web-based/internet courses at UHCL, how would you rate your overall

experience using that format?

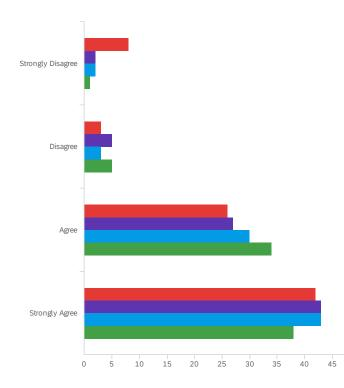


Experiences with Faculty



#	Field	Strongly Disagree	Disagree	Agree	Strongly Agree	Total
1	My faculty treated me with respect.	0.00% 0	0.00% 0	32.50% 26	67.50% 54	80
2	My faculty were effective teachers	0.00% 0	1.23% 1	37.04% 30	61.73% 50	81
3	My faculty provided guidance on obtaining employment in my field.	2.82% 2	19.72% 14	43.66% 31	33.80% 24	71
4	My faculty gave me frequent and prompt feedback regarding academic work.	1.23% 1	3.70% 3	44.44% 36	50.62% 41	81
5	My faculty challenged me academically.	1.23% 1	1.23% 1	37.04% 30	60.49% 49	81
6	My faculty were accessible	0.00% 0	2.47% 2	43.21% 35	54.32% 44	81
7	My faculty ADVISOR gave me accurate information about my program/major.	5.06% 4	7.59% 6	31.65% 25	55.70% 44	79
8	My faculty ADVISOR was courteous.	2.53% 2	5.06% 4	27.85% 22	64.56% 51	79
9	My faculty ADVISOR gave me the time I needed to discuss my program/major.	3.80% 3	5.06% 4	29.11% 23	62.03% 49	79

Academic Advising



My advisers provided accurate information about degree requirements and cou...

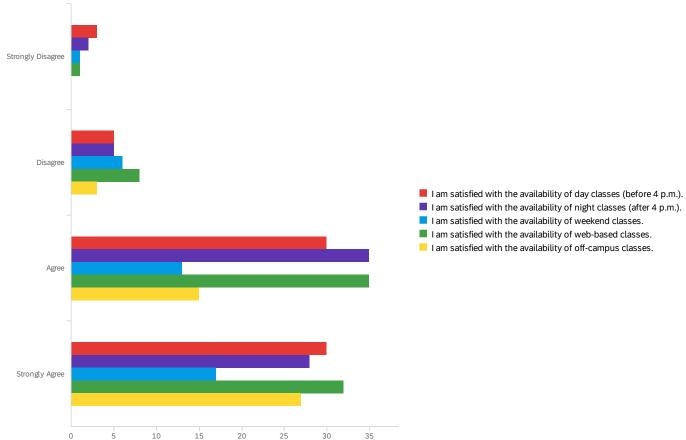
My advisors were knowledgeable of campus policies and procedures.

My advisors were accessible.

My advisors cared about me as a person.

#	Field	Strongly Disagree	Disagree	Agree	Strongly Agree	Total
1	My advisers provided accurate information about degree requirements and course sequencing.	10.13% 8	3.80% 3	32.91% 26	53.16% 42	79
2	My advisors were knowledgeable of campus policies and procedures.	2.60% 2	6.49% 5	35.06% 27	55.84% 43	77
3	My advisors were accessible.	2.56% 2	3.85% 3	38.46% 30	55.13% 43	78
4	My advisors cared about me as a person.	1.28% 1	6.41% 5	43.59% 34	48.72% 38	78

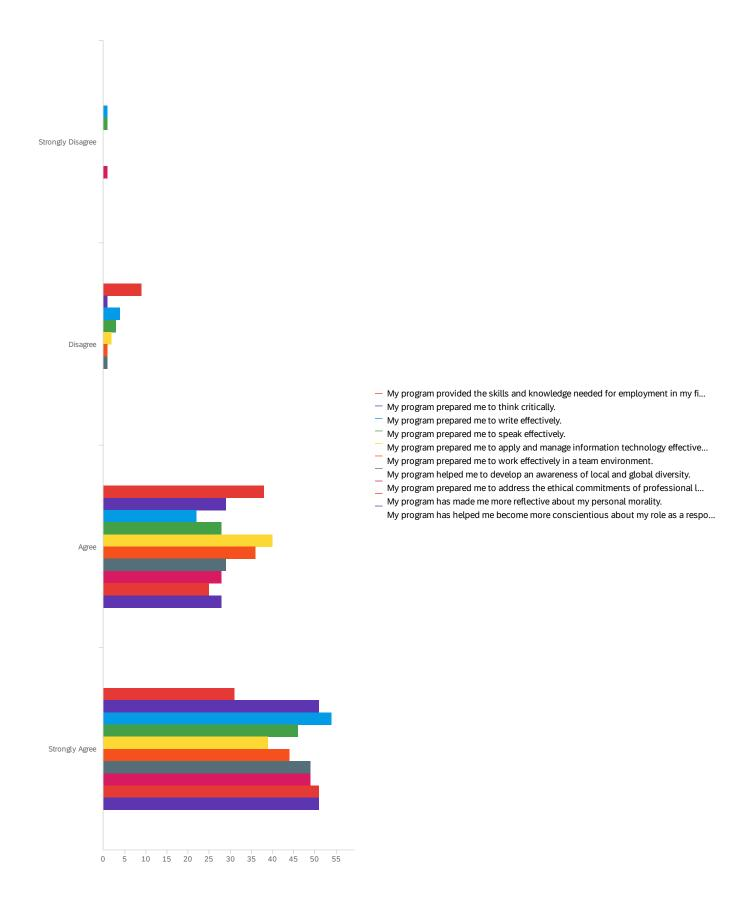
Class Availability





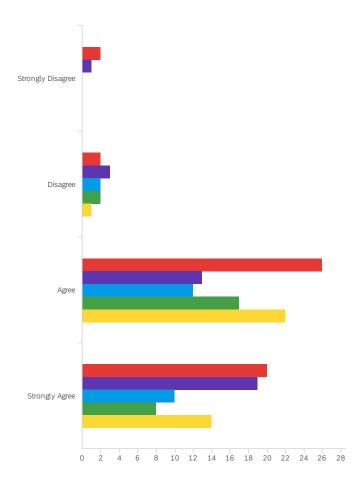
#	Field	Strongly Disagree	Disagree	Agree	Strongly Agree	Total
1	I am satisfied with the availability of day classes (before 4 p.m.).	4.41% 3	7.35% 5	44.12% 30	44.12% 30	68
2	I am satisfied with the availability of night classes (after 4 p.m.).	2.86% 2	7.14% 5	50.00% 35	40.00% 28	70
3	I am satisfied with the availability of weekend classes.	2.70% 1	16.22% 6	35.14% 13	45.95% 17	37
4	I am satisfied with the availability of web-based classes.	1.32% 1	10.53% 8	46.05% 35	42.11% 32	76
5	I am satisfied with the availability of off-campus classes.	0.00% 0	6.67% 3	33.33% 15	60.00% 27	45

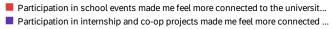
Preparation for Professional Life



#	Field	Strongly Disagree	Disagree	Agree	Strongly Agree	Total
1	My program provided the skills and knowledge needed for employment in my field.	0.00% 0	11.54% 9	48.72% 38	39.74% 31	78
2	My program prepared me to think critically.	0.00% 0	1.23% 1	35.80% 29	62.96% 51	81
3	My program prepared me to write effectively.	1.23% 1	4.94% 4	27.16% 22	66.67% 54	81
4	My program prepared me to speak effectively.	1.28% 1	3.85% 3	35.90% 28	58.97% 46	78
5	My program prepared me to apply and manage information technology effectively.	0.00% 0	2.47% 2	49.38% 40	48.15% 39	81
6	My program prepared me to work effectively in a team environment.	0.00% 0	1.23% 1	44.44% 36	54.32% 44	81
7	My program helped me to develop an awareness of local and global diversity.	0.00% 0	1.27% 1	36.71% 29	62.03% 49	79
8	My program prepared me to address the ethical commitments of professional life.	1.28% 1	0.00% 0	35.90% 28	62.82% 49	78
9	My program has made me more reflective about my personal morality.	0.00% 0	0.00% 0	32.89% 25	67.11% 51	76
10	My program has helped me become more conscientious about my role as a responsible citizen.	0.00% 0	0.00% 0	35.44% 28	64.56% 51	79

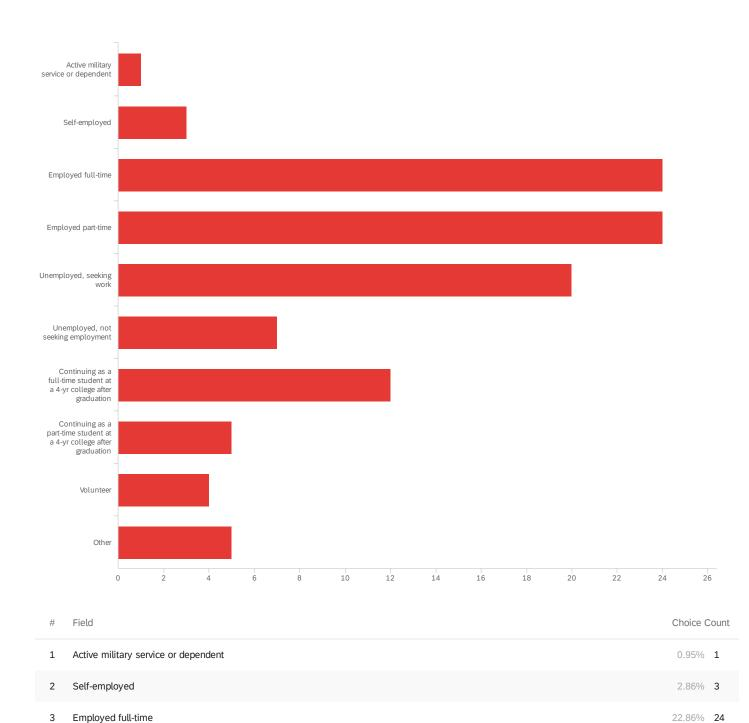
Participation and Involvement





- Participation in the Student Government Association provided an opportunity...
- Participation in student leadership training provided the skills for me to ...
- Participation in student organizations provided an opportunity for me to le...

#	Field	Strongly Disagree	Disagree	Agree	Strongly Agree	Total
1	Participation in school events made me feel more connected to the university.	4.00% 2	4.00% 2	52.00% 26	40.00% 20	50
2	Participation in internship and co-op projects made me feel more connected to those in my program/major.	2.78% 1	8.33% 3	36.11% 13	52.78% 19	36
3	Participation in the Student Government Association provided an opportunity for my voice to be heard in the university.	0.00% 0	8.33% 2	50.00% 12	41.67% 10	24
4	Participation in student leadership training provided the skills for me to have a successful academic career.	0.00% 0	7.41% 2	62.96% 17	29.63% 8	27
5	Participation in student organizations provided an opportunity for me to learn from my peers.	0.00% 0	2.70% 1	59.46% 22	37.84% 14	37



What is your current status? (mark all that apply)

4

5

6

8

9

Employed part-time

Unemployed, seeking work

Unemployed, not seeking employment

Continuing as a full-time student at a 4-yr college after graduation

Continuing as a part-time student at a 4-yr college after graduation

22.86% 24

19.05% 20

6.67% **7**

11.43% 12

4.76% 5

#	Field	Choice C	Count
10	Volunteer	3.81%	4
11	Other	4.76%	5
			105

Other

Wanting to do alternative certification for teaching.

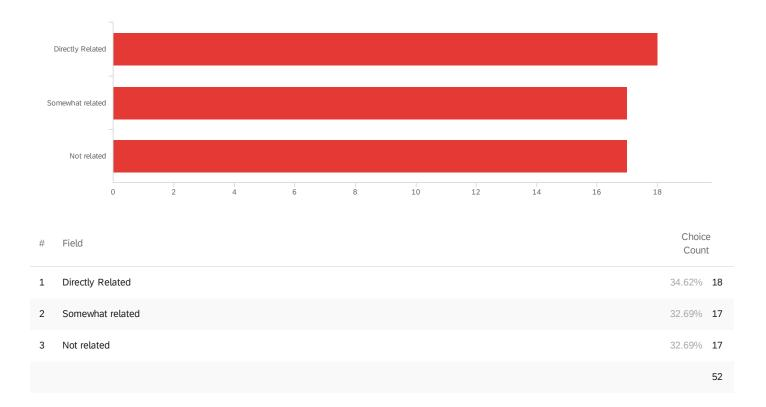
stay at home mother

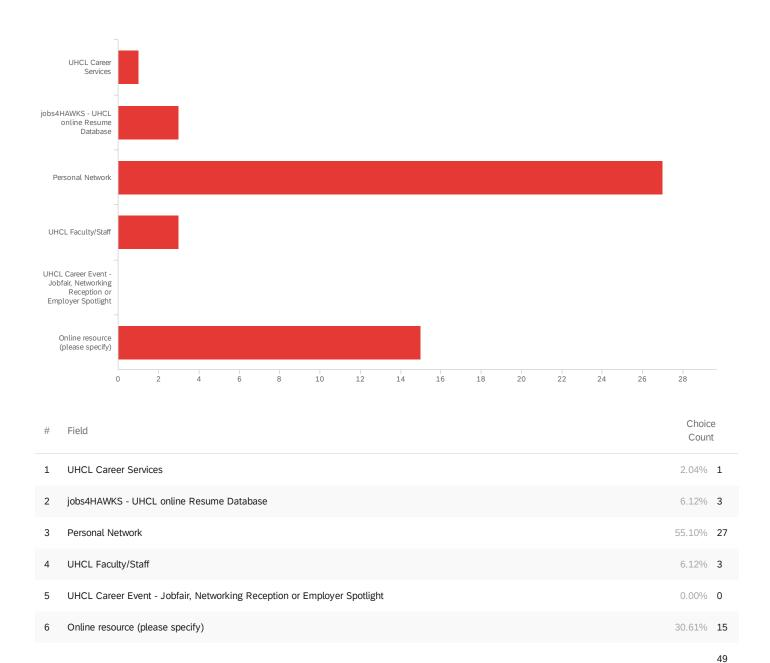
office assistant

Employed, seeking other employment related to my degree

Studying Japanese language







How did you find your position? (Please check all that apply)

Online resource (please specify)

Found this job before I started at UHCL

Other: Employed before enrolling in program.

n/a

Already working in a field that I may not change positions

Indeed

Linkedin

CCISD

I already had my position before attending UHCL

My company's website

Continuing Student

What is your current position?

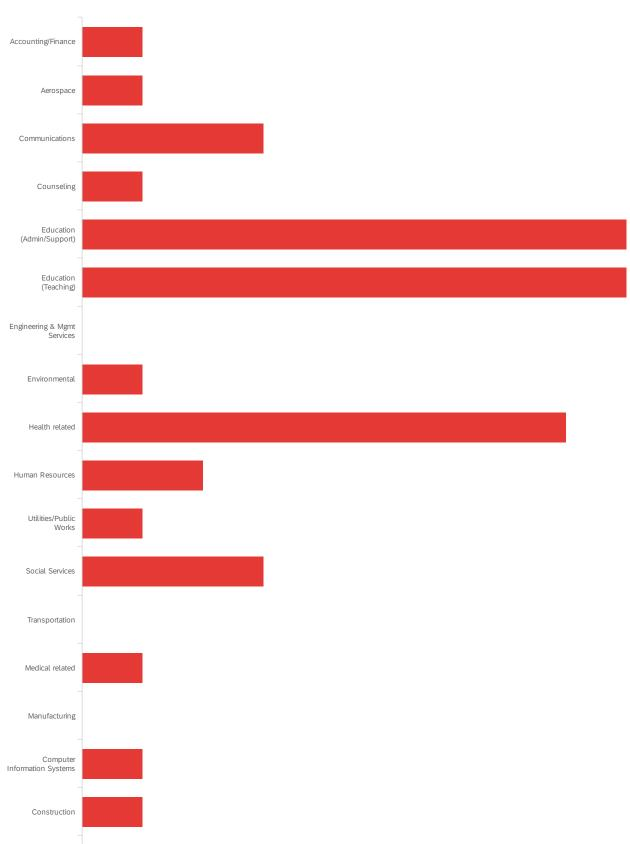
Job Title:	Employer:
Adjunct instructor	UHCL
Gymnastics Coach	Brian Wilcoxon
Department Assistant II	UHCL Writing Center
ABLE I Paraprofessional	Pasadena Independent School District
Graphic design intern	LAN engineering
RN	N/A
Registered Nurse	HCA Houston Healthcare- Clear Lake
Daily Sub	GCCISD
Crew Member	Sonic Drive-In
General Manager	Lucky Brand Jeans
Educator	Goose Creek CISD
Paraprofessional	Clear creek independent school district
Office Manager	HCP Civil Process
Substitute Teacher	GCCISD
Medical Field	HCA Healthcare
Assistant Swim Coach	Lifetime Fitness
Mental health technician	Georgetown behavioral health Institute
English Teacher	CCISD
SSC Psychology Tutor	UHCL
Communications Coordinator	Mary Queen
Para	DPISD

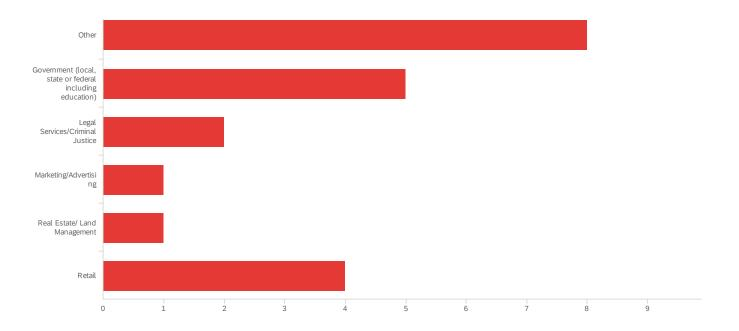
Job Title:

Employer:

Job Title:	Employer:
Police Officer	City Of Houston
Communications coordinator	Mary Queen Catholic Church
Teacher	Pasadena ISD
Office Manager	N/A
Site Coordinator	Communities In Schools
Research Associate II	UTMB
Deptuy	Harris County Sheriff's Office
Registered Behavior Technician	Individualized Intervention ABA
Server	Desiree Armond Burleigh
Grad Student	N/A
Tech Lab 1	University of Houston Clear Lake
Office Assistant	Newport Pacific Capital Company
Teachign Assistant	N/A
Paralegal	Attorney
Framer	Michaels
Receptionist	Lee College-Advsing/Counseling Dep.
Business owner	Fattig Office Systems
Project Manager	MEI Technologies
Sales Associate	Boot Barn
Student Tech III / Data Analyist (2 different jobs)	UHCL / Lee College
Stretch Therapist	Stretch Barre
Archives Intern	UHCL Archives
General Contractor	Ebrom Renovations
ESL aide	PISD

Which industry best describes your current place of employment? (Choose all that apply)

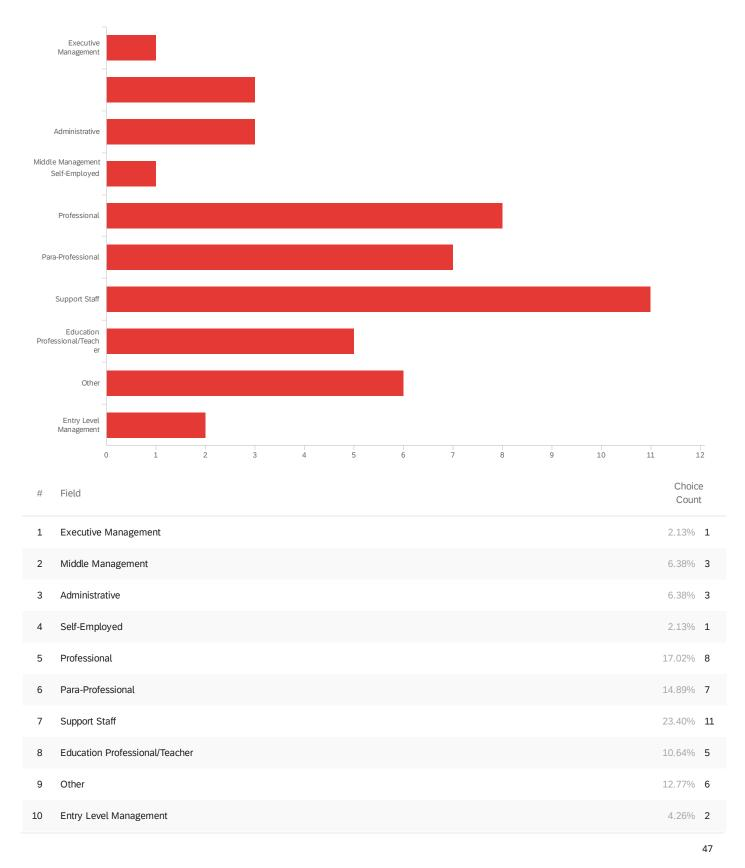




#	Field	Choice Count
1	Accounting/Finance	1.59% 1
2	Aerospace	1.59% 1
3	Communications	4.76% 3
7	Counseling	1.59% 1
8	Education (Admin/Support)	14.29% 9
9	Education (Teaching)	14.29% 9
10	Engineering & Mgmt Services	0.00% 0
11	Environmental	1.59% 1
15	Health related	12.70% 8
16	Human Resources	3.17% 2
17	Utilities/Public Works	1.59% 1
18	Social Services	4.76% 3
19	Transportation	0.00% 0
20	Medical related	1.59% 1
21	Manufacturing	0.00% 0
24	Computer Information Systems	1.59% 1
25	Construction	1.59% 1
26	Other	12.70% 8

#	Field	Choic Cour	
27	Government (local, state or federal including education)	7.94%	5
28	Legal Services/Criminal Justice	3.17%	2
29	Marketing/Advertising	1.59%	1
30	Real Estate/ Land Management	1.59%	1
31	Retail	6.35%	4
			63

Other
Sports
Nursing
Restaurant Services
Research
Restaurant
SCHOOL
Museums/Archives
Baseball Coach



What best describes your current professional position? (pick one that best fits you)

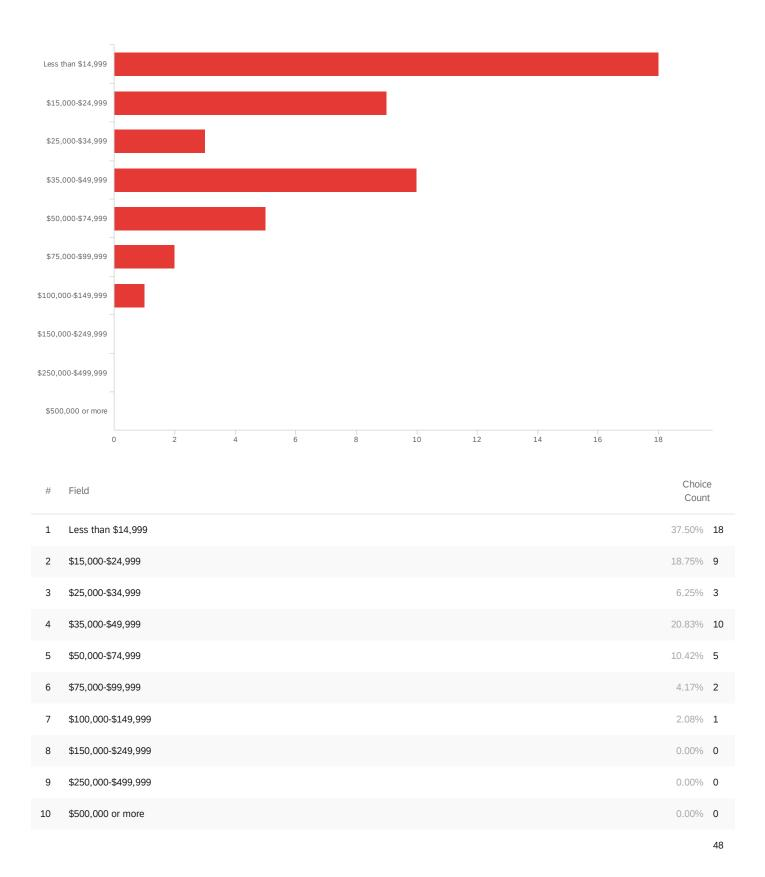
Other

Sports Coach

Crew Member

Entry level position, not management

What is your current yearly salary range?



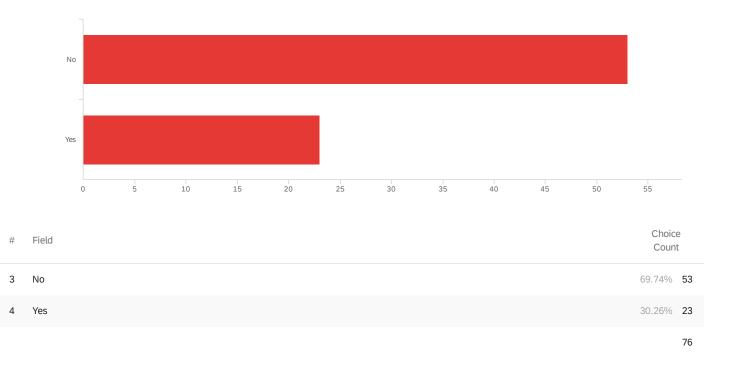
How useful is what you learned at UHCL in your day-to-day work at your place



of employment?

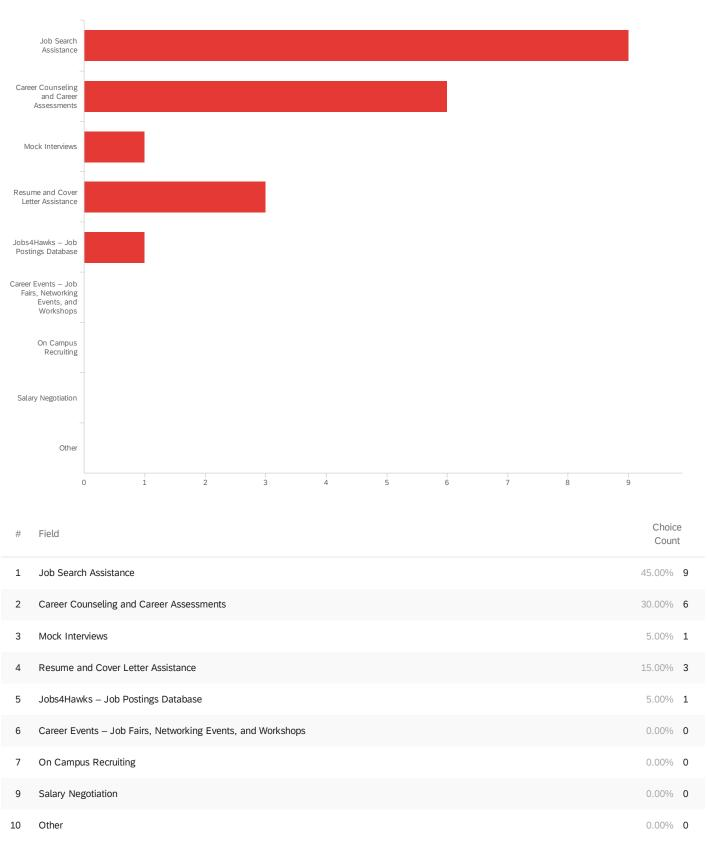
If you are thinking of a new career or a career change, would you like to speak with a

Career Counselor?



I would like to speak with a Career Counselor regarding

(please note that you must provide your contact information below if you wish us to contact you):



If you have plans for additional education, where are you planning to attend?

If you have plans for additional education, where are you planning to atten...

UHCL

San Jacinto's PTA program

I plan to attend UHCL-Clear Lake or University of Houston.

TWU or UTMB

I'm planning to still attend UHCL

Unsure as of yet

UHCL or UH Main

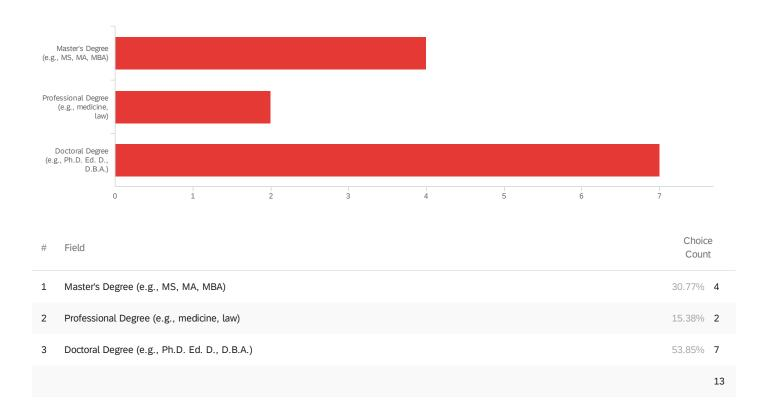
Still researching

I will be attending UHCL for the MA program in History in the Spring semester. But I am also applying to funded programs. If I am accepted into those programs, then I will transfer.

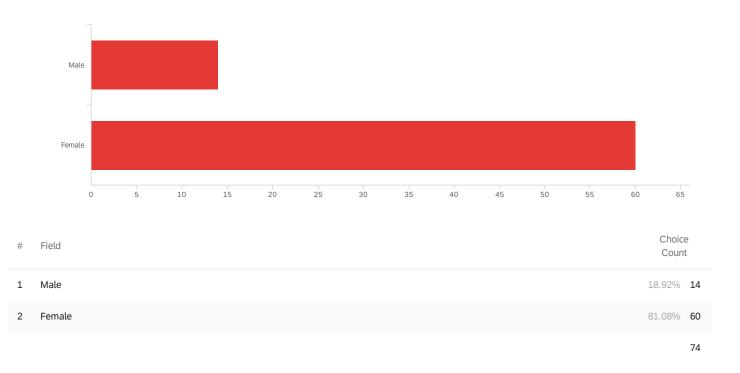
I'm planning to attend The University of Houston Downtown to pursue my Doctorate in Literature.

UTMB or University of Maryland Eastern Shore

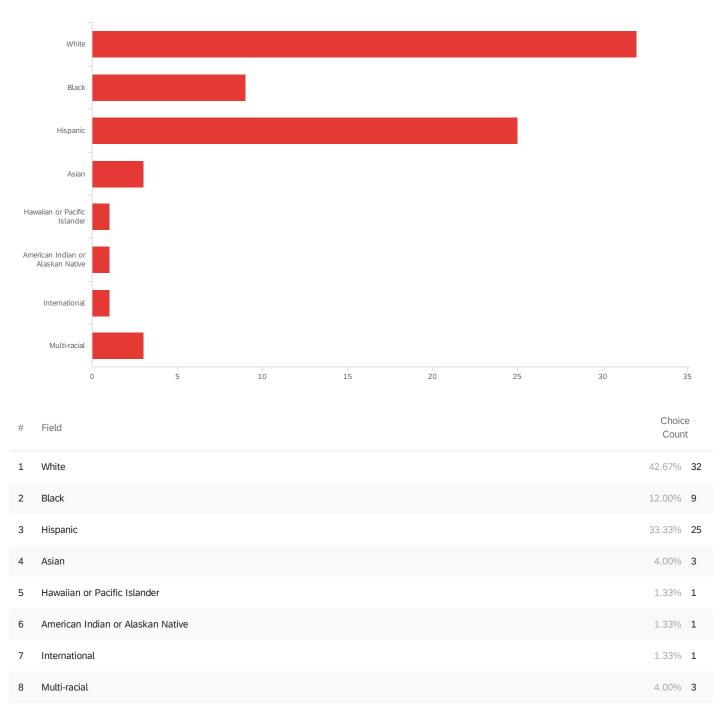
If you plan to continue your education, what is the highest degree you plan to earn ? (choose ONE response)



Gender



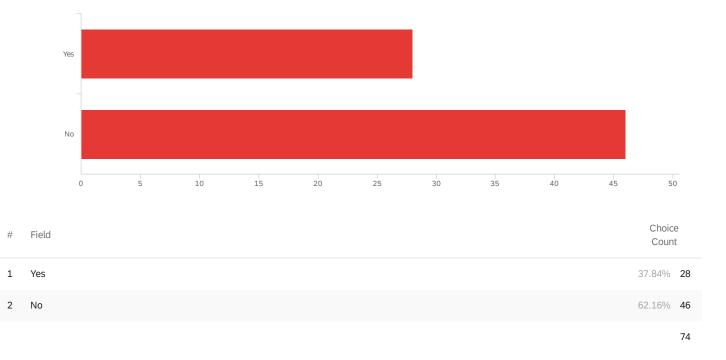
Ethnicity



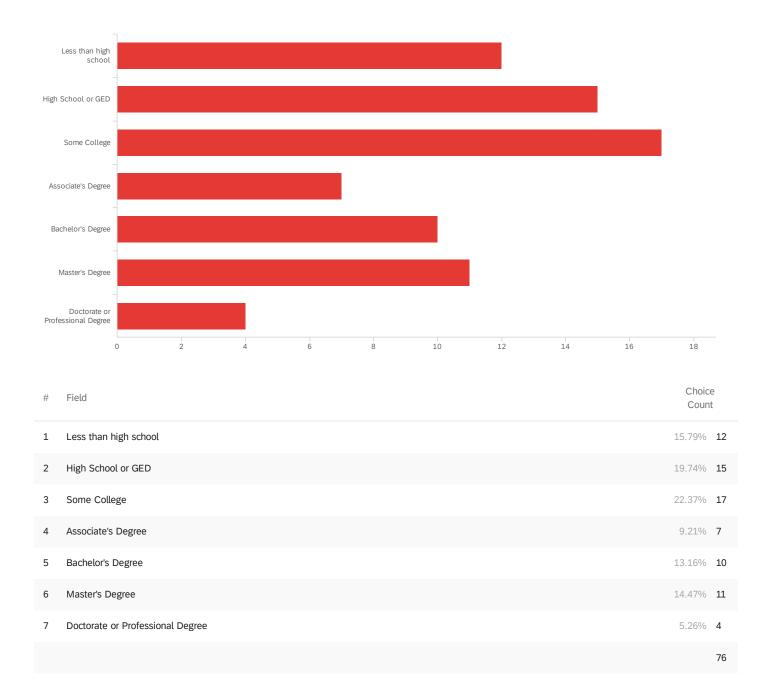
Citizenship:



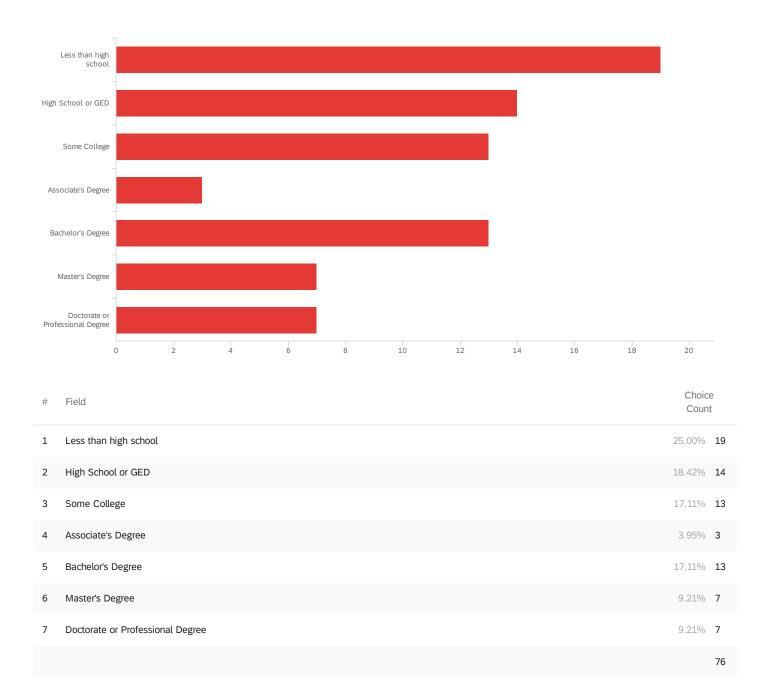
Are you the first person in your family to obtain a degree?



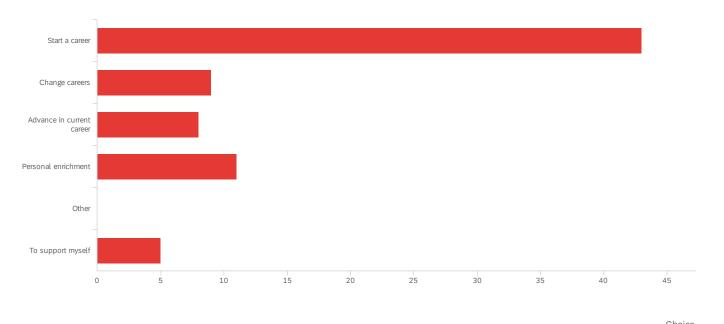
What is the highest level of education achieved by your mother or female guardian?



What is the highest level of education achieved by your father or male guardian?



What was your primary reason for obtaining a degree?



#	Field	Choice Count	
1	Start a career	56.58%	43
2	Change careers	11.84%	9
3	Advance in current career	10.53%	8
4	Personal enrichment	14.47%	11
5	Other	0.00%	0
6	To support myself	6.58%	5

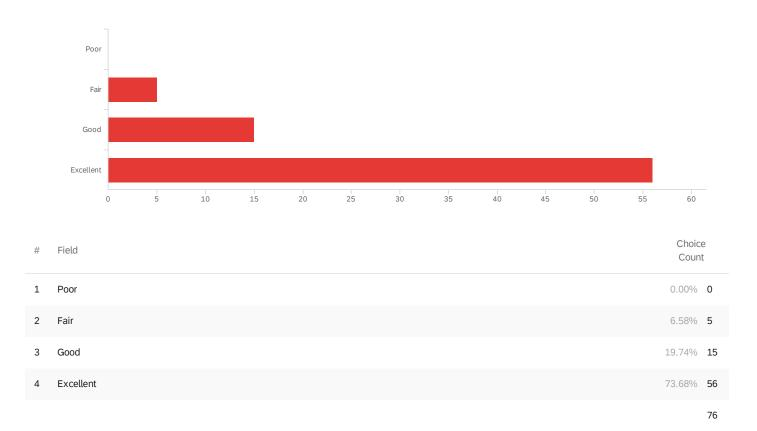
76

If other, please specify:

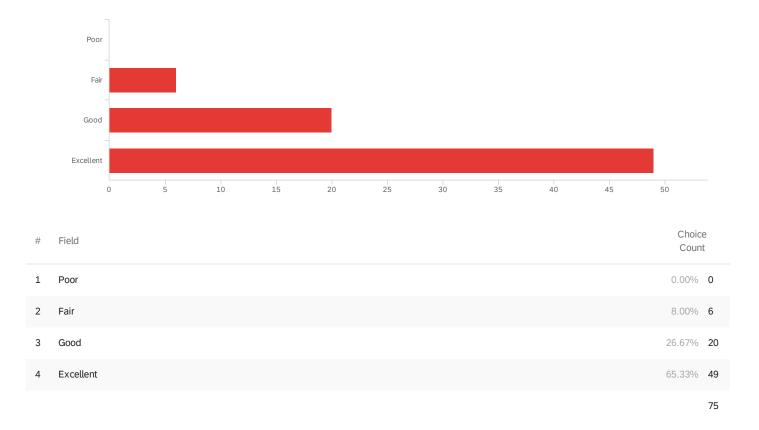
If other, please specify:

As well as support myself and my family.

Psychology is my passion and helping others is what I'm meant to do.

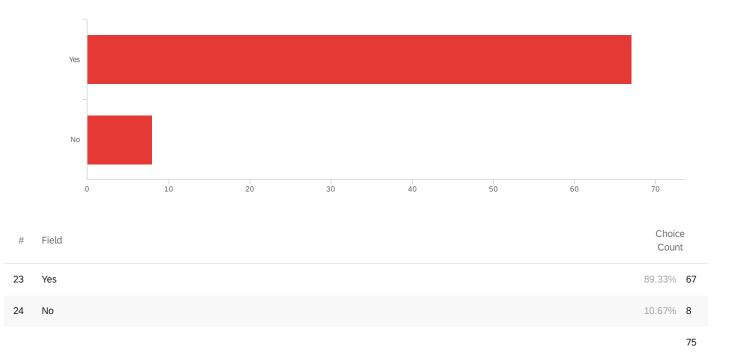


Looking back, how would you evaluate the overall education you received at UHCL?

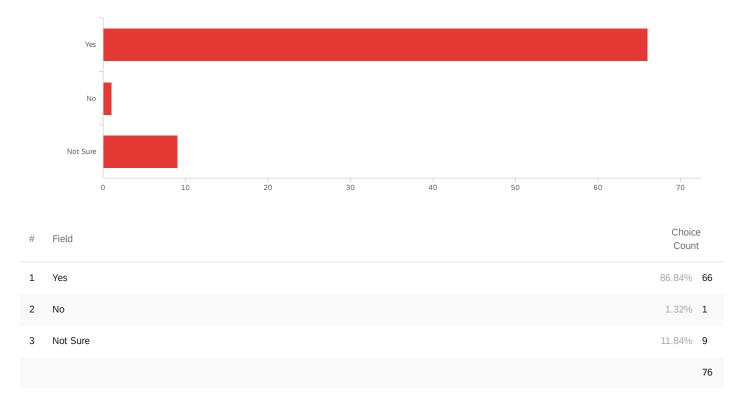


Looking back, how would you evaluate your overall experiences?

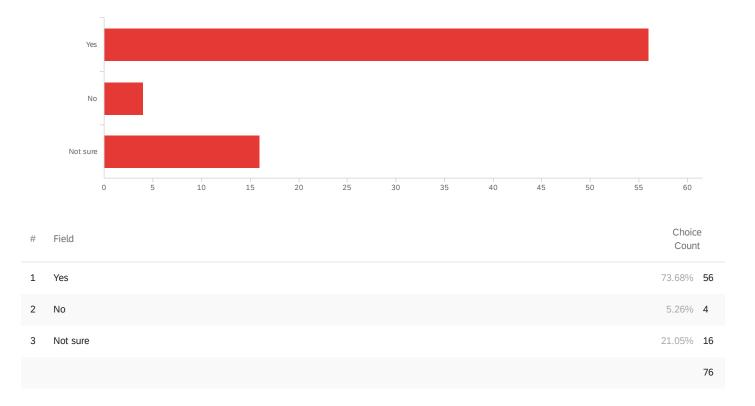
In your opinion, did UHCL provide an education worthy of your yearly tuition and fees?



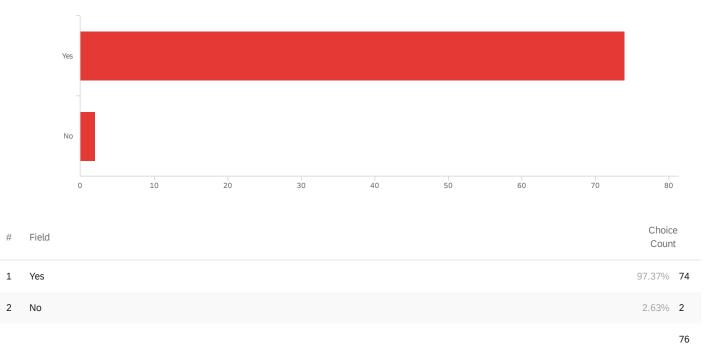
Would you still choose to attend UHCL?



Would you still choose the same program of study?







End of Report